

VoiceGenie 7.2

MRCP Proxy

User's Guide

The information contained herein is proprietary and confidential and cannot be disclosed or duplicated without the prior written consent of Genesys Telecommunications Laboratories, Inc.

Copyright © 2000-2006 Genesys Telecommunications Laboratories, Inc. All rights reserved.

About Genesys

Genesys Telecommunications Laboratories, Inc., a subsidiary of Alcatel, is 100% focused on software for call centers. Genesys recognizes that better interactions drive better business and build company reputations. Customer service solutions from Genesys deliver on this promise for Global 2000 enterprises, government organizations, and telecommunications service providers across 80 countries, directing more than 100 million customer interactions every day. Sophisticated routing and reporting across voice, e-mail, and Web channels ensure that customers are quickly connected to the best available resource—the first time. Genesys offers solutions for customer service, help desks, order desks, collections, outbound telesales and service, and workforce management. Visit www.genesyslab.com for more information.

Each product has its own documentation for online viewing at the Genesys Technical Support website or on the Documentation Library CD, which is available from Genesys upon request. For more information, contact your sales representative.

Notice

Although reasonable effort is made to ensure that the information in this document is complete and accurate at the time of release, Genesys Telecommunications Laboratories, Inc., cannot assume responsibility for any existing errors. Changes and/or corrections to the information contained in this document may be incorporated in future versions.

Your Responsibility for Your System's Security

You are responsible for the security of your system. Product administration to prevent unauthorized use is your responsibility. Your system administrator should read all documents provided with this product to fully understand the features available that reduce your risk of incurring charges for unlicensed use of Genesys products.

Trademarks

Genesys, the Genesys logo, and T-Server are registered trademarks of Genesys Telecommunications Laboratories, Inc. All other trademarks and trade names referred to in this document are the property of other companies. The Crystal monospace font is used by permission of Software Renovation Corporation, www.SoftwareRenovation.com.

Technical Support from VARs

If you have purchased support from a value-added reseller (VAR), please contact the VAR for technical support.

Technical Support from Genesys

If you have purchased support directly from Genesys, please contact Genesys Technical Support at the following regional numbers:

Region	Telephone	E-Mail
North and Latin America	+888-369-5555 or +506-674-6767	<pre>support@genesyslab.com</pre>
Europe, Middle East, and Africa	+44-(0)-118-974-7002	<pre>support@genesyslab.co.uk</pre>
Asia Pacific	+61-7-3368-6868	<pre>support@genesyslab.com.au</pre>
Japan	+81-3-5649-6871	<pre>support@genesyslab.co.jp</pre>

Prior to contacting technical support, please refer to the Genesys Technical Support Guide for complete contact information and procedures.

Ordering and Licensing Information

Complete information on ordering and licensing Genesys products can be found in the Genesys 7 Licensing Guide.

Released by

Genesys Telecommunications Laboratories, Inc. www.genesyslab.com

Chapter 1: Introduction

1.2 MRCP Native and MRCP Direct

Document Version: 09-2006



Table of Contents

Chapter 1	Introduction 1.1 Architecture Overview	
	1.2 MRCP Native and MRCP Direct	8
Chapter 2	The MRCP Protocol	11
Chapter 3	Installation	13
Chapter 4	Starting and Stopping the MRCP Proxy	15
Chapter 5	Provisioning	17

Table of Contents





Introduction

The MRCP Proxy (also known as the SRM Proxy) is a component for distributing and re-directing MRCP requests from many different clients to many different servers. This allows more efficient use and sharing of the ASR/TTS resources between VoiceGenie media platforms, and also allows resources managed by the MRCP Proxy to be used by other MRCP-based clients. This is depicted in Figure 1 below.

This document describes how the MRCP Proxy can be used in a deployment, also, it provides details about the general operation of the MRCP Proxy. For more general information about configuration parameters, metric/logging entries and alarm information please refer to the *MRCP Proxy System Reference Guide*.

1.1 Architecture Overview

The MRCP Proxy is used in a three-tiered client/proxy/server architecture. Communication between each of the client, proxy, and server is via MRCP (Media Resource Control Protocol) which is an open standard protocol. This protocol is used rather than a proprietary messaging protocol. The SRM architecture is based on independent scaling of client, proxy, and server components based on load. Thus, the number of SRM clients is independent of the number of SRM proxies and the number of SRM servers. The capacity and number of each of the clients, proxies, and servers must naturally ensure sufficient resources for the intended application, but no fixed cardinality exists in the relationships between these three components.

The following diagram offers an architectural view of where the MRCP Proxy can be deployed in situations where ASR/TTS resources are required:

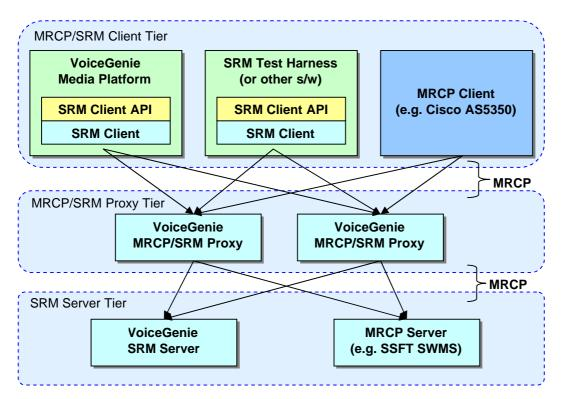


Figure 1: MRCP Proxy Architecture Diagram

Although multiple MRCP proxies are not required, the proxy tier will generally consist of two or more proxies (for redundancy). The above architecture shows clients that are aware of multiple proxies, and which make use of multiple proxies; however, it is entirely possible that some devices will be capable of using only a single proxy.

1.2 MRCP Native and MRCP Direct

From the VoiceGenie Media Platform's point of view (which by itself is a MRCP Client), accessing Speech Resources is always done via MRCP. However, not all Speech Resources are fully MRCP compliant, as a result, two approaches for communication via MRCP exist, *MRCP Native* and *MRCP Direct*.

Figure 2 illustrates the MRCP Direct integration architecture. This is the architecture used when the 3rd party Speech Resource supports MRCP. Most integrations fall under this case. Examples of MRCP Direct integrations include OSR via SWMS, Realspeak via SWMS, Nuance MRCP 1.0 ASR Server, IBM ASR/TTS. In this architecture all communication between the SRM Client and MRCP Servers is via MRCP.

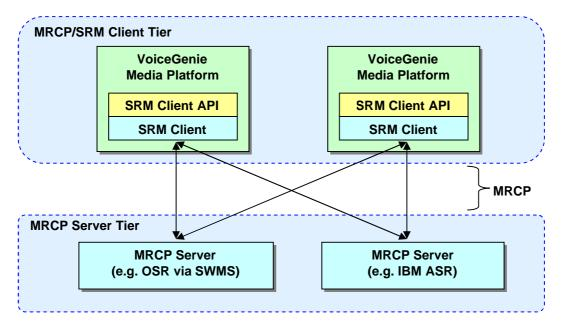


Figure 2: MRCP Direct Integration Architecture

Figure 3 illustrates the MRCP Native integration architecture. In this architecture the SRM Client still communicates via MRCP to the SRM Server, but the SRM Server then interacts with the 3rd party vendor software via a native API. In this scenario the VoiceGenie SRM Server contains software from both VoiceGenie and the 3rd party ASR/TTS vendor.

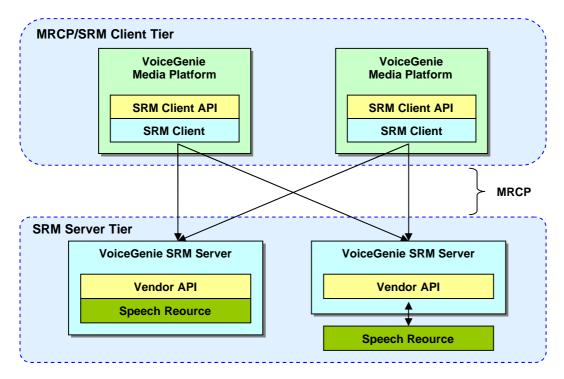


Figure 3: MRCP Native Integration Architecture





The MRCP Protocol

The MRCP Proxy uses the MRCP protocol, as defined by the IETF (Internet Engineering Task Force), to control ASR and TTS resources. The latest version of the specification may be found at http://www.rfc-editor.org/rfc/rfc4463.txt. In this regard, the MRCP Proxy acts as an MRCP client to use configured ASR/TTS Servers.

The MRCP Proxy also accepts MRCP requests as defined by the above standard, subsequently, it chooses an appropriate ASR/TTS resource to route the request to. In this regard, the MRCP Proxy is acting as a MRCP server.

In addition to the standard MRCP messages, VoiceGenie has made a number of extensions to make the MRCP Proxy work well as an ASR/TTS resource distributor:

- The MRCP Proxy assumes that the ASR/TTS servers that it is connected to will respond to the RTSP DESCRIBE message. This message is used for checking server health status; when the MRCP Proxy receives a response to the DESCRIBE message the MRCP Proxy would consider the ASR/TTS server as "Healthy".
- When the MRCP Proxy needs to change the ASR server (either because the original ASR server has become unavailable, or a new ASR request has come in which uses a different language supported by a different server), the MRCP Proxy would need to inform the client to change the destination to which it sends the audio data for recognition. The MRCP Proxy sends an RTSP ANNOUNCE message to the MRCP Client, and expects the client to change the destination IP address and port number as written in the SDP message.

The SpeechSC working group at the IETF is currently evolving the MRCP protocol – this new protocol is called MRCPv2, and will be supported by a future release of the MRCP Proxy.

Chapter 2: The MRCP Protocol





For details as for how to install a MRCP Proxy, please refer to: *VoiceGenie 7 Installation Guide*.

Chapter 3: Installation





Starting and Stopping the MRCP Proxy

The command-line-based Command Line Console (CLC) and the web-based System Management Console (SMC) can be used to perform various operations for the MRCP Proxy. For details about these two components please see:

- VoiceGenie 7 OA&M CLC Guide
- VoiceGenie 7 OA&M SMC Guide

From CLC, user can type the following to stop the MRCP Proxy process: CLC> stop srmproxy - -

Note that this stops the local MRCP Proxy on the machine where the CLC is accessed.

Also, to start the MRCP Proxy users can type the following command into the CLC:

CLC> start srmproxy - -

Chapter 4: Starting and Stopping the MRCP Proxy





Provisioning

The MRCP Proxy can be configured to host multiple MRCP servers. When a Speech Resource is deployed, its MRCP Proxy provisioning data is generated by OA&M Framework. The provisioning data is stored in the file srmproxy.prov which cannot be modified directly; please use the SMC or CLC to modify this file.

The MRCP Proxy Speech Resource provisioning data can be accessed through the Configuration page in the SMC under the Speech Resource Mgr section. The following picture is a snapshot from a typical MRCP Proxy Speech Resource Provisioning record.

Resource Proxy URI:	rtsp://chalk.voicegenie.com/nuance_asr ID: 40						
Hostname/IP:	10.0.0.149 Port: 554						
Resource URI:	rtsp://10.0.0.149:554/recognizer/						
Resource Type:	ASR	*					
Parameter Name:	vrmproxy.allocation_alg	Value:	ROUND_ROBIN	Remove			
Parameter Name:	vrmproxy.max_sessions	Value:	24	Remove			
Parameter Name:	vrmproxy.routing_mode	Value:	REGULAR	Remove			
Parameter Name:	vrmproxy.languages	Value:	en-us	Remove			
Parameter Name:	vrmproxy.ping_interval	Value:	0	Remove			
Parameter Name:	vrmproxy.reconnect_inte	Value:	30000	Remove			
Parameter Name:	vrmproxy.protocol	Value:	MRCP1.0	Remove			
Parameter Name:	vrmproxy.maxclient	Value:	12	Remove			
Parameter Name:	vrmproxy.vendor	Value:	vg	Remove			
Parameter Name:		Value:		Add			
Update Delete Select Target							

The function of the control buttons is similar to the function of the respective ones in Media Platform Speech Resource provisioning:

- Click Select Target to select the servers for updating the provisioning data
- Click Delete to remove an existing Speech Resource Proxy Entry
- Click Update to update an existing Speech Resource Proxy Entry
- Click Create, with filled fields to create a new Speech Resource Proxy Entry

For the list of all possible resource provisioning entry parameter names and explanations about their usages, please refer to the *VoiceGenie 7 MRCP Proxy System Reference Guide*, the "MRCP Proxy Resource Provisioning entry parameters" section.

Revision History

Version	Date	Change Summary	Author/Editor
0.1	March 23 rd , 2005	Initial release	Alex Lee Lin Chen Andrew Ho
1.0	April 13 th , 2005	Revised version for VoiceGenie 7 Release	Andrew Ho
1.1	March 1 st , 2006	Updates for VoiceGenie 7.1	Rakesh Tailor
1.2	September 5 th , 2006	Updates for VoiceGenie 7.1	Monti Ghai
1.3	October 3 rd 2007	Updates for VoiceGenie 7.2	Lin Chen