

GENESYS

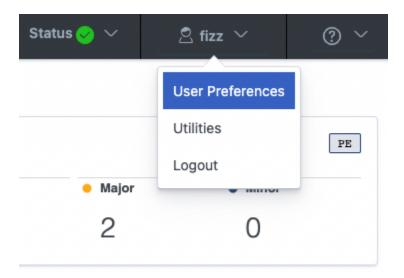
This PDF is generated from authoritative online content, and is provided for convenience only. This PDF cannot be used for legal purposes. For authoritative understanding of what is and is not supported, always use the online content. To copy code samples, always use the online content.

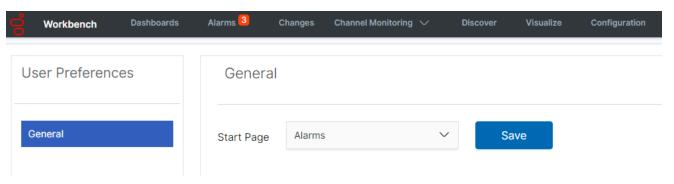
Workbench User's Guide

Workbench User Preferences

Workbench User Preferences

Workbench enables users to configure their **Start Page** via the User/User Preferences navigation bar option.





The Workbench **Start Page** options being:

- · Home Dashboard
- Dashboards
- Alarms
- Changes
- · Channel Monitoring
- Insights
- Discover
- Visualize

Workbench User's Guide 2

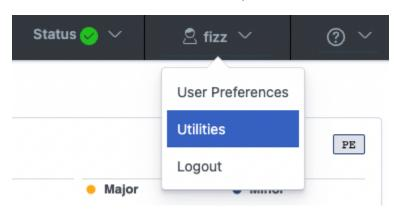
Configuration

By default the Workbench **Start Page** is a shipped **Genesys Home** Dashboard displaying information such as:

- · Workbench Status Summary
- Workbench Hosts Status Summary
- Workbench Application Summary
- Wokrbench Agent Status Summary
- Workbench to Genesys Engage Integration Summary
- Workbench Data-Center Summary
- Workbench Remote Alarm Monitoring (RAM) Status Summary
- Workbench General Information Summary

Utilities

Workbench 9.3+ has an "Utilities" option under User Preferences.



This Utilities option (Admin Users only) may be used to collect diagnostic data when troubleshooting Workbench issues.

Workbench User's Guide 3